Farrat Isolevel Ltd **Balmoral Road** Altrincham Cheshire WA15 8HJ



# **Agrément Certificate** 17/5435

Product Sheet 1

Tel: +44 (0)161 924 1600 Fax: +44 (0)161 924 1616 e-mail: sales@farrat.com website: www.farrat.com

# FARRAT STRUCTURAL THERMAL BREAKS

# FARRAT TBK AND FARRAT TBL STRUCTURAL THERMAL BREAKS

This Agrément Certificate Product Sheet<sup>(1)</sup> relates to Farrat TBK and Farrat TBL Structural Thermal Breaks, used to reduce thermal bridging between flanged connections of internal and external steelwork, or internal concrete and external steelwork.

(1) Hereinafter referred to as 'Certificate'.

#### **CERTIFICATION INCLUDES:**

- factors relating to compliance with Building Regulations where applicable
- factors relating to additional non-regulatory information where applicable
- independently verified technical specification
- assessment criteria and technical investigations
- design considerations
- installation guidance
- regular surveillance of production
- formal three-yearly review.

#### **KEY FACTORS ASSESSED**

**Structural aspects** — the products can be used in building constructions designed for static loading (see section 6).



Behaviour in relation to fire — the products will require the same fire resistance as the main structure (see section 7).

**Thermal performance** — the products contribute towards the overall thermal insulation of the building envelope by reducing thermal bridging between the internal and external elements (see section 8).

**Durability** — under normal service conditions, the products will have a service life equal to that of the building in which they are installed (see section 11).

The BBA has awarded this Certificate to the company named above for the products described herein. These products have been assessed by the BBA as being fit for their intended use provided they are installed, used and maintained as set out in this Certificate. lan

On behalf of the British Board of Agrément

Date of First issue: 28 June 2017

desto	
Simon Wroe	

Head of Approvals – Engineering

Claire Curtis-Thomas Chief Executive

The BBA is a UKAS accredited certification body – Number 113.

The schedule of the current scope of accreditation for product certification is available in pdf format via the UKAS link on the BBA website at www.bbacerts.co.uk Readers are advised to check the validity and latest issue number of this Agrément Certificate by either referring to the BBA website or contacting the BBA direct.

**British Board of Agrément Bucknalls Lane** Watford Herts WD25 9BA

tel: 01923 665300 fax: 01923 665301 clientservices@bbacerts.co.uk www.bbacerts.co.uk

©2017 Page 1 of 10



# Regulations

In the opinion of the BBA, Farrat TBK and Farrat TBL Structural Thermal Breaks, if installed, used and maintained in accordance with this Certificate, can satisfy or contribute to satisfying the relevant requirements of the following Building Regulations (the presence of a UK map indicates that the subject is related to the Building Regulations in the region or regions of the UK depicted):

ST.	The Building Regulations 2010 (England and Wales) (as amended)		
Requirement: Comment:	A1	<b>Loading</b> The products have sufficient strength to transmit the design loads in accordance with sections 6.1 to 6.5 of this Certificate.	
<b>Requirement:</b> Comment:	B3(1)	<b>Internal fire spread (structure)</b> A construction incorporating the products and the Certificate holder's fire-protection details will provide suitable fire resistance. See sections 7.1 and 7.2 of this Certificate.	
Requirement: Comment:	L1a(i)	<b>Conservation of fuel and power</b> The products can contribute to satisfying this Requirement. See section 8.1 of this Certificate.	
<b>Regulation:</b> Comment:	7	Materials and workmanship The products are acceptable. See section 11 and the <i>Installation</i> part of this Certificate.	
Regulation: Regulation: Regulation: Regulation: Comment:	26 26A 26A 26B	CO <sub>2</sub> emission rates for new buildings Fabric energy efficiency rates for new dwellings (applicable to England only) Primary energy consumption rates for new buildings (applicable to Wales only) Fabric performance values for new dwellings (applicable to Wales only) The products can contribute to a building satisfying these Regulations; however, compensating fabric/services measures may be required. See section 8.1 of this Certificate.	
E La	The Bui	Iding (Scotland) Regulations 2004 (as amended)	
Regulation: Comment:	8(1)	<b>Durability, workmanship and fitness of materials</b> The products are acceptable. See sections 10 and 11 and the <i>Installation</i> part of this Certificate.	
<b>Regulation:</b> Standard: Comment:	<b>9</b> 1.1(a)(b)	Building standards applicable to construction Structure A structure incorporating the products has sufficient strength and stiffness to sustain and transmit the design loads in accordance with sections 6.1 to 6.5 of this Certificate, with reference to clauses $1.1.1^{(1)(2)}$ , $1.1.2^{(1)(2)}$ , $1.1.3^{(1)(2)}$ and $1.1.5^{(1)(2)}$ of this Standard.	
Standard: Comment:	2.3	Structural protection A construction incorporating the products and the Certificate holder's fire-protection details can contribute to satisfying this Standard, with reference to clauses $2.3.1^{(1)(2)}$ and $2.3.2^{(1)(2)}$ of this Standard. See sections 7.1 and 7.2 of this Certificate.	
Standard: Comment:	6.1(b)	Carbon dioxide emissions The products, when used in conjunction with additional insulation, can contribute to satisfying this Standard, with reference to clauses 6.1.1 <sup>(1)</sup> , 6.1.2 <sup>(2)</sup> and 6.1.6 <sup>(1)</sup> of this Standard. See section 8.1 of this Certificate.	

Standard: Comment:	7.1(a)(b	Statement of sustainability The products can contribute to meeting the relevant requirements of Regulation 9, Standards 1 to 6, and therefore will contribute to a construction meeting a bronze level of sustainability as defined in this Standard. See section 8.1 of this Certificate.	
Regulation: Comment:	12	<ul> <li>Building standards applicable to conversions</li> <li>All comments given for the products under Regulation 9, Standards 1 to 6, also apply t this Regulation, with reference to clause 0.12.1<sup>(1)(2)</sup> and Schedule 6<sup>(1)(2)</sup>.</li> <li>(1) Technical Handbook (Domestic).</li> </ul>	
		(2) Technical Handbook (Non-Domestic).	
	The Bui	Iding Regulations (Northern Ireland) 2012 (as amended)	
Regulation:	23	Fitness of materials and workmanship	
Comment:		The products are acceptable. See section 11 and the <i>Installation</i> part of this Certificate.	
<b>Regulation:</b> Comment:	30	<b>Stability</b> The products have sufficient strength and stiffness to sustain and transmit the design loads in accordance with sections 6.1 to 6.5 of this Certificate.	
Regulation:	35	Internal fire spread — structure	
Comment:		A construction incorporating the products and the Certificate holder's fire-protection details will provide suitable fire resistance. See sections 7.1 and 7.2 of this Certificate.	
Regulation:	39	Conservation measures	
Regulation:	40	Target carbon dioxide emission rate	
Comment:		The products can contribute to a building satisfying these Regulations; however, compensating fabric/services measures may be required. See section 8.1 of this Certificate.	

# **Construction (Design and Management) Regulations 2015 Construction (Design and Management) Regulations (Northern Ireland) 2016**

Information in this Certificate may assist the client, designer (including Principal Designer) and contractor (including Principal Contractor) to address their obligations under these Regulations.

See section: 3 *Delivery and site handling* (3.2 and 3.3) of this Certificate.

# **Additional Information**

# **NHBC Standards 2017**

NHBC accepts the use of Farrat TBK and Farrat TBL Structural Thermal Breaks, provided they are installed, used and maintained in accordance with this Certificate, in relation to *NHBC Standards*, Chapter 7.1 *Flat roofs and balconies*.

### **Technical Specification**

## 1 Description

1.1 Farrat TBK and Farrat TBL Structural Thermal Breaks are synthetic, structural thermal break plates as follows:

- Farrat TBK: a glass-fibre laminate, bound with a high-temperature polymer resin laminate
- Farrat TBL: modified polyamide thermoplastic.

1.2 The products' characteristics and the available thicknesses are shown in Table 1.

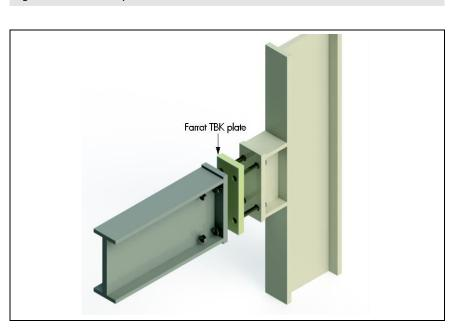
Table 1 Product characteristics

Product	Thickness (mm)	Material Density (kg/m³)	Colour	Thermal conductivity λ (W/mK)
Farrat TBK	5, 10, 15, 20, 25	1465	Amber	0.187
Farrat TBL	5, 10, 15, 20, 25	1137	Black	0.292

1.3 Items to be used with the products but outside the scope of the Certificate are:

- Structural supporting elements steelwork, concrete etc
- Stainless steel bolts.

The bespoke thermal breaks are manufactured from the fabrication drawings to suit the application. A typical detail of a TBK thermal break plate is shown in Figure 1.



### Figure 1 Farrat TBK plate – steel to steel connection

### 2 Manufacture

2.1 Farrat TBK are manufactured by blending glassfibre and resin components and applying pressure/heat to form laminated sheets. Farrat TBL are formed by a batch blending process of the constituent components, followed by moulding and extrusion into sheets.

2.2 The thermal breaks are cut to precision from the respective sheet materials using Computer Numerical Control (CNC) machining.

2.3 As part of the assessment and ongoing surveillance of product quality, the BBA has:

- agreed with the manufacturer the quality control procedures and product testing to be undertaken
- assessed and agreed the quality control operated over batches of incoming materials
- monitored the production process and verified that it is in accordance with the documented process
- evaluated the process for management of nonconformities
- checked that equipment has been properly tested and calibrated
- undertaken to carry out the above measures on a regular basis through a surveillance process, to verify that the specifications and quality control operated by the manufacturer are being maintained.

2.4 The management system of Farrat Isolevel Ltd has been assessed and registered as meeting the requirements of BS EN ISO 9001 : 2008 by TUV Nord (Certificate GB 00495).

# **3** Delivery and site handling

3.1 Each thermal break plate has a label bearing the Certificate holder's details, the BBA Certificate number, the material type, thickness and, when available, the customer's drawing reference. All consignments have a delivery note attached to the outside and branded tape applied around the packaging to assist with identification.

3.2 Depending on the order size the thermal break plates will be supplied either boxed or palleted. In the case of palleted deliveries, they will be protected by board and shrink-wrapped.

3.3 During off-loading care must be taken to avoid damage to the packaging. Prior to installation, the products must be stored in a clean and dry undercover environment away from direct sunlight, solvents or other harmful chemicals. Any damaged products should not be used.

## Assessment and Technical Investigations

The following is a summary of the assessment and technical investigations carried out on Farrat TBK and Farrat TBL Structural Thermal Breaks.

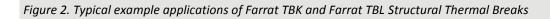
#### **Design Considerations**

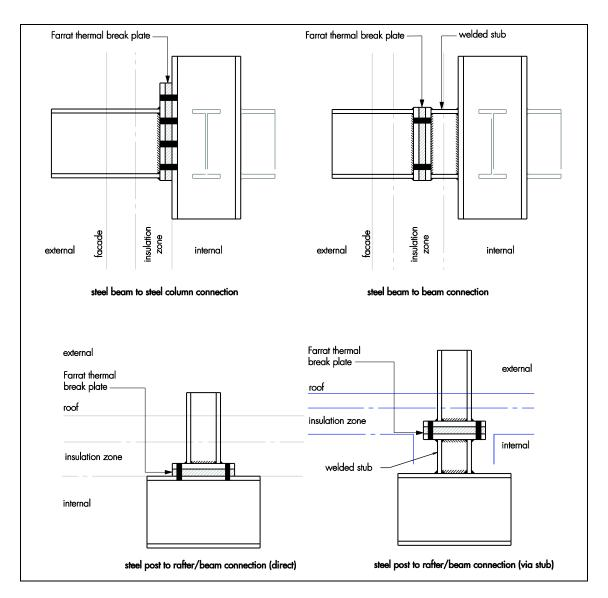
#### 4 Use

4.1 Farrat TBK and Farrat TBL Structural Thermal Breaks are satisfactory to reduce the thermal bridging (i.e. by reducing thermal transmittance through the connection) between flanged connections of internal and external steelwork or internal concrete and external steelwork. They are to be used in the following applications (see Figure 2) in new-build and refurbishment projects<sup>(1)</sup>:

- Balconies
- Façade system connections
- Brise-soleil and canopies
- External access systems (staircases, balustrading, etc)
- Roof plant room super-structure (columns)
- Connections between new and existing construction
- Building Maintenance Units (BMU).

(1) The specific design of these applications is outside the scope of this Certificate:





# 5 Practicability of installation

The products are designed to be installed by competent operatives in accordance with the Certificate holder's instructions and the requirements of this Certificate.

# 6 Structural aspects



6.1 Thermal breaks can be used for all types of building construction applications designed for static loading as specified in clause 4.1 of this Certificate.

6.2 The elastic modulus, characteristic compressive strength (*f*ck) and design compressive strength (*f*cd) for the products are listed in Table 2.

#### Table 2 Structural characteristics

Product Type	Characteristic compressive strength, fck <sup>(1)</sup> (N/mm <sup>2</sup> )	Design compressive strength <i>, f</i> cd <sup>(2)</sup> (N/mm <sup>2</sup> )	Elastic modulus (N/mm²)
Farrat TBK	312	250	5178
Farrat TBL	89	70	2586

(1) characteristic compressive strength (fck) has been calculated in accordance with BS EN 1990 : 2002.

(2) the partial safety factor of 1.25 for joints has been applied in accordance with BS EN 1993-1-8 : 2005 and its National Annex.

6.3 The Farrat thermal break materials exhibit levels of initial creep behaviour; therefore, in the consideration of additional rotation due to compression of the thermal break plates, the designer should include an allowance for long term creep, as follows:

- for Farrat TBK, increase deformation by 20%
- for Farrat TBL, increase deformation by 30%.

6.4 The thermal break plate does not contribute to shear resistance but introduces bending on the bolts by virtue of the gap created. Therefore, a thermal break plate in a connection must be considered as a 'pack' in terms of connection design. Where packs are used in connections, and depending on the thickness of the packs, it may be necessary to reduce the shear resistance of the bolts within the connection in accordance with BS EN 1993-1-8 : 2005.

6.5 Assessment of structural performance for individual installations of connections that include thermal break plates should be carried out by a suitably experienced and qualified engineer and designed in accordance with BS EN 1993-1-8 : 2005 and Steel Construction Institute (SCI) industry guidance. The engineer should confirm that:

- the thermal break plate can resist the applied compression forces
- any additional rotation due to the compression of the thermal break plate (including allowance for long term creep) is adequate
- the shear resistance of the bolts is acceptable given that there may be a reduction in resistance due to packs and large grip lengths
- for non pre-loaded bolt systems, the shear resistance of the bolts is adequate.

# 7 Behaviour in relation to fire



7.1 The thermal breaks are classified as combustible in accordance with the national Building Regulations.

7.2 When properly installed, the products will not add significantly to any existing fire hazard as they will be contained within the building envelope. Therefore, the products will not contribute to the development stages of a fire or present a smoke or toxic hazard.

### 8 Thermal performance



8.1 The linear thermal transmittance psi ( $\psi$ ) value of a junction incorporating the products should be determined in accordance with BS EN ISO 10211 : 2007 and BRE Report 497 : 2007, using the dimensions of the components and values for the thermal conductivity (W·m<sup>-1</sup>·K<sup>-1</sup>) of:

• Farrat TBK — 0.187

Farrat TBL — 0.292

8.2 The effect of thermal bridging at the junction between steel to steel or steel to concrete/masonry must be minimised. The performance of this junction will be dependent upon other elements not covered by this Certificate and a suitable assessment of all junction details should be carried out.

## 9 Water absorption



Farrat TBK and Farrat TBL thermal breaks have a water absorption volume of 0.14% and 0.48% respectively, in accordance with BS EN 12087 : 2013.

## **10** Maintenance



Once properly installed within the structural construction, the products have suitable durability (see section 11) and should not require maintenance throughout their serviceable life.

# **11 Durability**



Thermal break plates are contained within the protective envelope of the building and will remain effective as thermal break material for the life of the building in which they are incorporated.

### Installation

## 12 General

12.1 Installation must be in accordance with industry guidance, eg the Eurocodes, the National Structural Steel Specification (NSSS) and the National Structural Concrete Specification (NSC).

12.2 Farrat TBK and Farrat TBL Structural Thermal Breaks must be installed in accordance with the Certificate holder's recommendations, the requirements of this Certificate and the specifications laid down by a suitably qualified and experienced engineer.

12.3 The steel end plates to which the thermal break will be connected must be inspected to ensure there are no irregularities and that they are free from dirt or contaminants.

12.4 One of the end plates can be simply held on one side of the assembly by the bolts until the other end plate is located. The bolts can then be loosely tightened prior to alignment and, following this, can be torqued to an appropriate level.

12.5 After installation, the structural thermal break plate should be protected from the environment and the risk of site damage until the cladding/ finishes has been completed.

# **13** Tests and Investigations

13.1 An assessment was made of test data relating to:

- Compressive strength
- Long term creep
- Density
- Elasticity modulus
- Thermal conductivity
- Water absorption
- Effect of temperature/thermal movement.

13.2 The manufacturing process was evaluated, including the methods adopted for quality control, and details were obtained of the quality and composition of the materials used.

### Bibliography

BRE Report BR 497 : 2007 Conventions for Calculating Linear thermal transmittance and Temperature Factors

BS EN 1990 : 2002 + A1 : 2005 Eurocode — Basis of structural design

BS EN 1993-1-8 : 2005 Eurocode 3 — Design of steel structures — Design of joints NA to BS EN 1993-1-8 : 2005 UK National Annex to Eurocode 3 — Design of steel structures —Design of joints

BS EN ISO 9001 : 2008 Quality management systems - Requirements

BS EN ISO 10211 : 2007 Thermal bridges in building construction — Heat flows and surface temperatures — Detailed calculations

BS EN 12087 : 2013 Thermal insulating products for building applications — Determination of long term water absorption by immersion

## **14 Conditions**

14.1 This Certificate:

- relates only to the product/system that is named and described on the front page
- is issued only to the company, firm, organisation or person named on the front page no other company, firm, organisation or person may hold claim that this Certificate has been issued to them
- is valid only within the UK
- has to be read, considered and used as a whole document it may be misleading and will be incomplete to be selective
- is copyright of the BBA
- is subject to English Law.

14.2 Publications, documents, specifications, legislation, regulations, standards and the like referenced in this Certificate are those that were current and/or deemed relevant by the BBA at the date of issue or reissue of this Certificate.

14.3 This Certificate will remain valid for an unlimited period provided that the product/system and its manufacture and/or fabrication, including all related and relevant parts and processes thereof:

- are maintained at or above the levels which have been assessed and found to be satisfactory by the BBA
- continue to be checked as and when deemed appropriate by the BBA under arrangements that it will determine
- are reviewed by the BBA as and when it considers appropriate.

14.4 The BBA has used due skill, care and diligence in preparing this Certificate, but no warranty is provided.

14.5 In issuing this Certificate the BBA is not responsible and is excluded from any liability to any company, firm, organisation or person, for any matters arising directly or indirectly from:

- the presence or absence of any patent, intellectual property or similar rights subsisting in the product/system or any other product/system
- the right of the Certificate holder to manufacture, supply, install, maintain or market the product/system
- actual installations of the product/system, including their nature, design, methods, performance, workmanship and maintenance
- any works and constructions in which the product/system is installed, including their nature, design, methods, performance, workmanship and maintenance
- any loss or damage, including personal injury, howsoever caused by the product/system, including its manufacture, supply, installation, use, maintenance and removal
- any claims by the manufacturer relating to CE marking.

14.6 Any information relating to the manufacture, supply, installation, use, maintenance and removal of this product/system which is contained or referred to in this Certificate is the minimum required to be met when the product/system is manufactured, supplied, installed, used, maintained and removed. It does not purport in any way to restate the requirements of the Health and Safety at Work etc. Act 1974, or of any other statutory, common law or other duty which may exist at the date of issue or reissue of this Certificate; nor is conformity with such information to be taken as satisfying the requirements of the 1974 Act or of any statutory, common law or other duty of care.

British Board of Agrément		tel: 01923 665300
Bucknalls Lane		fax: 01923 665301
Watford		clientservices@bbacerts.co.uk
Herts WD25 9BA	©2017	www.bbacerts.co.uk